

The premier show for creative packaging-

INFORMATION SUPPLIERS AND DECORATORS
ENGLISH

\*Le salon mondial de la créativité packaging. Ce document est édité par INSOPSO

21. 22. 23. SEPTEMBRE 2016 GRIMALDI FORUM, MONACO

New York . Monaco . Shanghai www.luxepack.com



#### **SET UP & DISMANTLING SCHEDULE**

**CAUTION**: our office will be closed from August 1st to August 15th included.

MONTAGE / SET UP				SALON / SHOW		DEMONTAGE	/ DISMANTLING	
S 17/09	D 18/09	L 19/09	M 20/09	M 21/09	J 22/09	V 23/09	S 24/09	D 25/09
RAVEL								
			8 H - 20 H			Exhibitors : 17 H - 20 H		
14 H - 20 H	8H - 20 H	8H - 20 H		8 H - 20 H		Decorators :		
						18 H* – 22H	8H – 20H	8H – 19H
DIAGHILEV								
4411 0011	8H - 20 H	8H - 20 H	8H - 20 H			Exhibitors : 17 H - 20 H		
14 H - 20 H				Dec		orators :		
						18 H* - 22 H	8 H - 20 H	8 H - 19 H
				\	/ERRIERE			
	8H - 20 H	8H - 20 H	8H - 20 H			Exhibitors : 17 H - 20 H		
				Decorators :				
						18 H* - 21 H	8 H - 20 H	
				ATRI	UM – INDIG	0		
		8H - 20 H	H 8H - 20 H			Exhibitors : 17 H - 20 H		
						Decorators :		
						18 H* - 21 H	8 H - 20 H	
				E:	SPLANADE			
		8H - 20 H 8H	8H - 20 H			Exhibitors : 17 H - 20 H		
						Decorators :		
						18 H* - 22 H	8 H - 12 H	
	GENOIS							
		8H - 20 H	8H - 20 H			Exhibitors : 17 H - 20 H Decorators : 17 H - 00H00		

\*Caution: Access controlled and reserved to the MC1 lift to exhibitors from 5pm to 6pm. Access authorized to heavy equipment ONLY from 8pm.

## **VOS INTERLOCUTEURS - CONTACTS**

### Organisateur / Organization

Stéphanie MERMET – Responsable technique / Technical manager – <a href="mailto:stephaniem@idice.fr">stephaniem@idice.fr</a>
Yamine LAKHDAR – Chef de projet / Project leader – <a href="mailto:ylakhdar@idice.fr">ylakhdar@idice.fr</a>
Margaux MANZONI – Assistante technique / Technical assistant - mmanzoni@idice.fr

#### **IMPORTANT INFORMATION**

#### **FACTORY INSPECTORATE**

We remind the labour rules in Monaco and especially some administrative information **that decorators** should provide to the 'Service de l'Emploi':

- > list of people working in Monaco (name, surname, social security number)
  - precise dates of working in Monaco
- Name (and number of contract) of your insurance company, corresponding to 'accident in the workplace' for international firms, except French or Italian ones.

To make the necessary or have additional information, please take contact with:

SERVICE DE L'EMPLOI DIRECTION DU TRAVAIL 2 RUE PRINCESSE ANTOINETTE / BP281 98005 MONACO CEDEX TEL: +377 98 98 88 14

### 1. IMPORTANT INFORMATION

#### ARRIVAL AT GRIMALDI FORUM

On your arrival, you must go to the reception at the security agent desk to pick up your badges.

Access to the Grimaldi Forum is strickly controlled:

Any person who wants to enter the Grimaldi Forum during the assembly or disassembly should give his identity card to obtain a personalised badge.



#### IT IS COMPULSORY TO WEAR YOUR BADGE

An organization office is located at HALL ATRIUM level -2, all our team is at your disposal during the assembly or disassembly for any information your may require.



#### STAND SET UP

Different dates according to halls!

The access will be refused to all companies who will arrive out of the below schedule without an official authorization from the organizer

#### **REFER TO**

# SET UP and DISMANTLING SCHEDULE

If you need to act on the booth during the show opening days, the organizer should be informed by the exhibitors.

#### **NOT ALLOWED**

Exhibition equipment must conform to current safety standards (sheet N°8)

Access by handling vehicles or machinery is strictly prohibited inside the buildings

You may use pallet trucks under conditions (especially: wheels must have bands).

#### MAXI WEIGHT = 500KG/M2

The security service of the Grimaldi Forum will be authorised to take material of any person damaging the floor (marble in Atrium, Diaghilev and Verriere).

No brochures may be distributed outside the stands, except prior agreement from the organizer.

The organizer will invoice exhibitors for any damage caused to the buildings and for the costs of removing merchandise not taken away by

- → FRIDAY 23 Midnight for GENOIS
- → SATURDAY 24<sup>TH</sup> OCT. AT noon for ESPLANADE and 8.00pm for ATRIUM, VERRIERE, **INDIGO**
- → SUNDAY 25<sup>th</sup>OCT. at 7.00pm for RAVEL & DIAGHILEV

The access is strictly controlled and limited

Do not hesitate to contact OMM and arrange delivery of your material on your booth

OMM CONTAC: <u>Gregory.tomatis@omm-monaco.com</u>

# 2. CONSTRUCTION RULES

If you work with a decorator, please send him the below information

We must receive before 8<sup>th</sup> July 2016 your stand project plan for acceptation (plan with heights indicated).

#### **CONTACTS**

Stéphanie MERMET - Yamine LAKHDAR - Margaux MANZONI - technique@idice.fr

CONSTRUCTION RULES				
Authorized height: 2.5m max.				
No open side of your booth on an aisle must be closed on more than 40 % of its length				
RULES FOR SIGNALLING				
Signalling should be located <b>0.75m</b> far from the dividing walls				
Signalling should be located <b>0.75m</b> far	from the dividing walls			
Signalling should be located <b>0.75m</b> far	from the dividing walls  Height max: 3,5 m			
Signalling should be located <b>0.75m</b> far  Booths from 9 sqm to 18sqm				



Caution: Some locations are subjected to specifics heights mentioned on a detailed plan sent by our services.

Reminder:

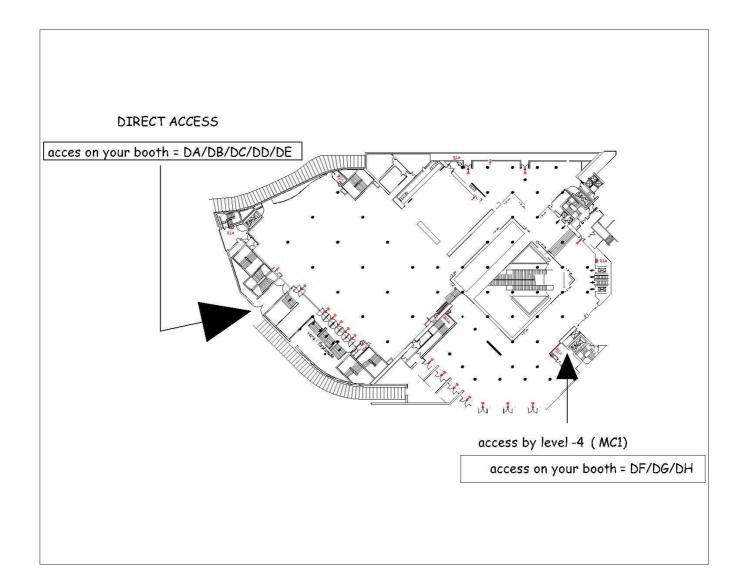
Hanging is forbidden

# QUAI A (INDOOR QUAI) ACCESS TO HALL DIAGHILEV

### WHERE BOOTH NUMBERS BEGIN BY LETTER D

- **❖** NOTE! DIRECT ACCESS FOR BOOTHS DA/DB/DC/DD/DE
- ❖ NOTE ! GOODS LIFT (MONTE CHARGE 1) FOR BOOTHS DF/DG/DH (QUAI A / LEVEL -4)

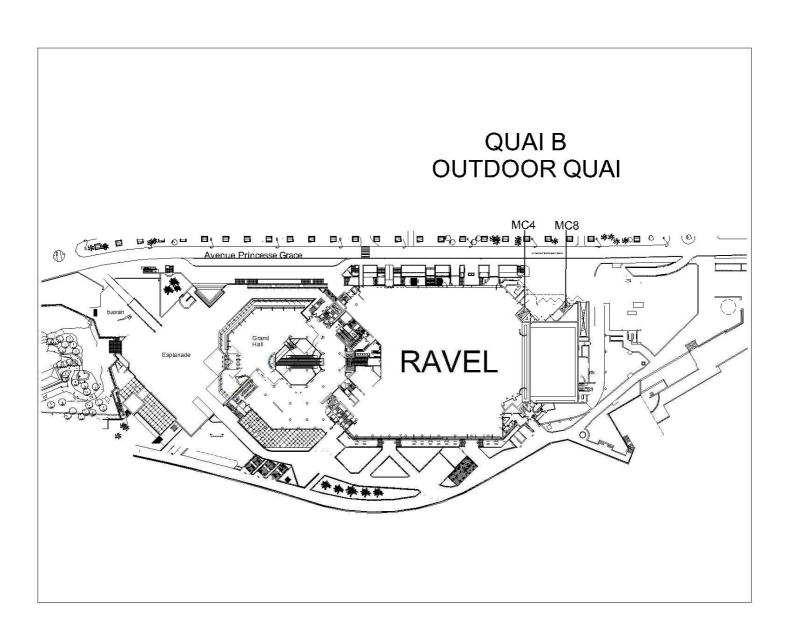
	MONTE CHARGE 1	DIRECT
	MC1	ACCESS
ACCESS ON YOUR		
воотн	DF/DG/DH	DA/DB/DC/DD/DE
MAXIMUM WEIGHT	4.5 TONNES	
	WIDTH= 2m	
CAGE SIZE	DEPTH= 4.10m	
	HEIGHT= 2.20m	
ACCESS DIMENSIONS	WIDTH= 1.60	
	HEIGHT= 2.10	



# QUAI B (OUTDOOR QUAI) ACCESS TO HALL RAVEL

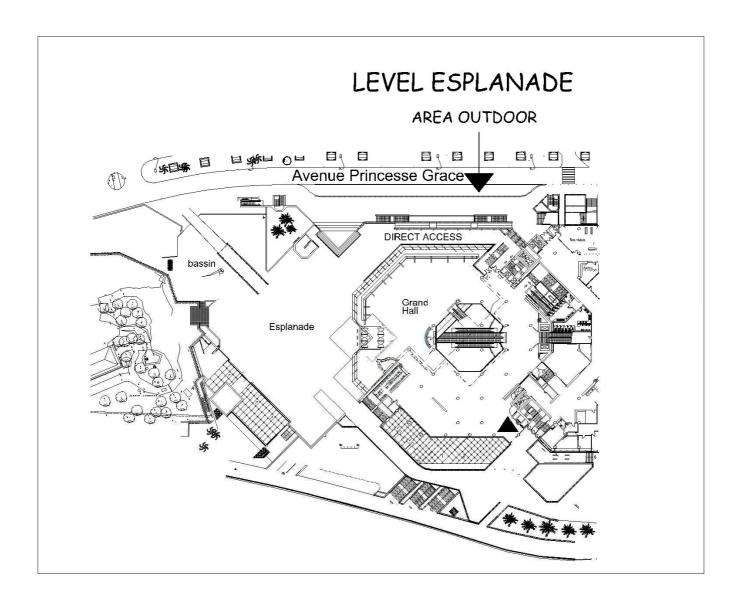
## WHERE BOOTH NUMBERS BEGIN BY LETTER R

	MONTE CHARGE 4	MONTE CHARGE 8
	MC4	MC8
MAXIMUM WEIGHT	4 TONNES	4 TONNES
	WIDTH= 2.00 m	WIDTH= 2.00 m
CAGE SIZE	DEPTH= 3.9 m	DEPTH= 3.80 m
	HEIGHT= 2.20 m	HEIGHT= 3.60 m
ACCESS DIMENSIONS	WIDTH= 2.00 m	WIDTH= 2.00 m
	HEIGHT= 2.10 m	HEIGHT= 3.50 m



# OUTDOOR QUAI ACCESS TO HALL ESPLANADE WHERE BOOTH NUMBERS BEGIN BY LETTER E

**❖ NOTE! DIRECT ACCESS FOR BOOTHS** 



### **QUAIA**

# (INDOOR QUAI BY LEVEL -4)

ACCESS TO LEVEL 0 & LEVEL -2
HALL VERRIERE :WHERE BOOTH NUMBERS BEGIN BY LETTER V

HALL ATRIUM: WHERE BOOTH NUMBERS BEGIN BY LETTER A

HALL GENOIS: WHERE BOOTH NUMBERS BEGIN BY LETTER G

HALL INDIGO: WHERE BOOTH NUMBERS BEGIN BY LETTER I

	MONTE CHARGE 1	MONTE CHARGE 2
	MC1	MC2
MAXIMUM WEIGHT	4.20 TONNES	4.5 TONNES
	WIDTH= 2 m	WIDTH= 2 m
CAGE SIZE	DEPTH= 4.10	DEPTH= 4.3 m
	HEIGHT= 2.20 m	HEIGHT= 2.20 m
ACCESS DIMENSIONS	WIDTH= 1.60 m	WIDTH= 1.60 m
	HEIGHT= 2.10 m	HEIGHT= 2.10 m

**LEVEL-4** 

